



Sponsored by:



Blue Shield of California Promise Health Plan is an independent licensee of the Blue Shield Association. Blue Shield Promise and Rady Children's are independent entities.





Health Stars

Pediatricians share information and tools with families on different health topics.



. .

.

Health Stars 7 interactive Sessions

Health Stars is a program designed for parents and caregivers with children ages 0-8. Health Stars brings tools to families that address key health topics and demonstrate positive parent/child interactions. Series topics:

- 1. Nutrition
- 2. Sleep
- . 3. Health
- 4. Physical Activity
- 5. Conflict
- 6. Bonding
- 7. Parental Support

Participant Benefits

• Every session includes a FREE children's book

• Increase positive parent-child interactions through shared reading and play

Learn key healthy habits for raising children

 Learn how to access food, healthcare, and other local services and resources

Rady Children's Hospital San Diego Center for Healthier Communities HC Lee: <u>hlee2@rchsd.org</u> 858-966-1700 ext. 243568

Additional Resources **Doc Talks**

A 30-minute talk by a doctor followed by Q&A. A list of classes and accompanying videos will be provided with a brief description of the content.

Trainer Manual & Kit

A manual that will include recommended speaking points for each session and ideas on how to draw points from the accompanying video, plus information on ordering books, or obtaining a donation from Scholastic.

Trainer Manual Class

Participating organizations will be provided with a 2hour training class that will detail each of the 7 classes and provide a one-page curriculum for each class and a USB drive uploaded with all the Growing Minds videos.





Curriculum

Sponsored by:



Blue Shield of California Promise Health Plan is an independent licensee of the Blue Shield Association. Blue Shield Promise and Rady Children's are independent entities.







Topics










Topics:

- Drink Water
- Eat Together
- Eat Fruits & Vegetables
- Breast Milk is Best



Key Messages

- Give your child water to drink every day
- **4** Sit down and eat meals with your family
- **4** Be colorful! Eat a rainbow of fruits and vegetables every day
- Breastfeed your baby for one year to give them a healthy start

1. Book <u>Eating the Alphabet: Fruits and Vegetables from A to Z by Lois Ehlert</u>

- Before you start reading, show the book and ask, "What do you think this book is about?" (Demonstrates a key reading strategy to parents). Read the story two times.
- 2. The first time read straight through. The second time pause to ask questions.
- 3. Make up stories as you read. Demonstrate that you don't have to "read" to read.
- Engage the child in the story. Talk about the pictures in the book, ask questions and let the child tell the story. Pause to let the child talk about their friends or experiences.
- 5. After reading, discuss: "Is there a food you didn't like the first time you tried it, but you liked it the more you tried it?" "What is your favorite fruit or vegetable?"

2. Discussion

- 1. Engage parents in a conversation about healthy nutrition.
- 2. Be sure to review each of the key points and expand where necessary.
- 3. Give parents the opportunity to ask questions about nutrition or any other health issue they have a question about.
- 4. Give each parent the Nutrition Parent Education Handouts.

3. Activities

- 1. Handout the <u>Fun Ways To Drink Water</u>, <u>When Did We Eat Together This Week</u>, and <u>What Fruits & Vegetables Did I Eat This Week</u>?
- 4. What did youlearn?

Take the survey.







Key messages

- 🖊 Make a special bedtime plan and do it every night
- 4 Make a calm room or area for the best sleep
- Minimize SIDS risk by following the ABCs for safe sleep

1. Book

Time For Bed by Mem Fox

- Before you start reading, show the book and ask, "What do you think this book is 1. about?" (Demonstrates a key reading strategy to parents). Read the story two times.
- 2. The first time read straight through. Ask questions at the end (i.e., What helps you go to sleep? Would you like to sleep where sheep sleep?)
- 3. The second time pause to ask questions. Stop every few pages to ask questions.
- 4. Engage the child in the story. Talk about the pictures in the book, ask questions and let the child tell the story. Pause to let the child talk about their experiences.

2. Discussion

- 1. Engage parents in a conversation about sleep and health.
- 2. Be sure to review each of the key points and expand where necessary.
- 3. Give parents the opportunity to ask questions about sleep or any other health issue they have a question about.
- 4. Give each parent the Sleep Parent Education Handouts.

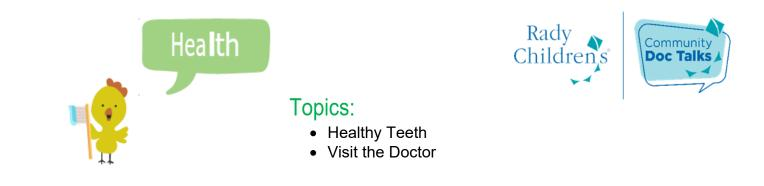
3. Activities

1. Handout the Bedtime Chart, Ideas To Make The Bedroom A Great Place To Sleep, and ABCs Reminder.

4. What did you learn?

Take the survey.





Key messages

- Help brush your child's teeth twice every day with fluoride toothpaste as soon as their first tooth grows
- Take your child for their well-child check-up on schedule

1. Book

Did

You

Know

Potter The Otter Gets Ready for Kindergarten by Kate Chuang

- Before you start reading, show the book and ask, "What do you think this book is about?" (Demonstrates a key reading strategy to parents). Read the story two times.
- 2. The first time read straight through. Ask questions at the end (i.e., Where are your teeth? How do you take care of them?)
- 3. The second time pause to ask questions. Stop every few pages to ask questions.
- 4. Engage the child in the story. Talk about the pictures in the book, ask questions and let the child tell the story. Pause to let the child talk about their experiences.

2. Discussion

- 1. Engage parents in a conversation about health. Be sure to reinforce those regular visits to the dentist are just as important as seeing the doctor.
- 2. Be sure to review each of the key points and expand where necessary. You can show samples of training toothpaste versus fluoride toothpaste, so parents know which to buy.
- 3. Give parents the opportunity to ask questions about oral health or any other health issue they have a question about.
- 4. Give each parent the Health Parent Education Handouts.

3. Activities

 Handout the <u>Breastfeeding Resources</u>, <u>Healthy Teeth Chart</u>, and <u>Visit the Doctor</u> <u>Chart</u>.

4. What did youlearn?

Take the survey.



Physical activity







Key messages

- Help your children be active every day
- Make a special time to play with your child every day

Be Active Play Together

Screen Time

Make a plan with your child to take on new challenges and activities

Take on Challenges

 Make a family media plan

1. Book

Did

You

Know?

From Head to Toe by Eric Carle

- Before you start reading, show the book and ask, "What do you think this book is about?" (Demonstrates a key reading strategy to parents). Read the story two times.
- 2. The first time read straight through. Ask questions at the end (i.e., What else can you bend? Can you jump like a frog?)
- 3. The second time pause to ask questions. Stop every few pages to ask questions.
- Engage the child in the story. Talk about the pictures in the book, ask questions and let the child tell the story. Pause to let the child talk about their experiences.

2. Discussion

- 1. Engage parents in a conversation about physical activity.
- 2. Be sure to review each of the key points and expand where necessary.
- 3. Give parents the opportunity to ask questions about physical activity or any other health issue they have a question about.
- 4. Give each parent the Physical Activity Parent Education Handouts.

3. Activities

1. Handout the <u>Be Active Chart</u>, <u>What Did We Play Together This Week Chart</u>, <u>New Things To Try Chart</u>, and the <u>Screen Time Chart</u>.

4. What did you learn?

Take the survey.





Topics:

- Manage Conflict
- Behavior and Discipline
- Solve Problems
- Talk about Feelings
- Catch Them Being Good



It is important to know how to handle disagreements in a way that is not harmful to you, or your children Make clear rules and stick to them

Community Doc Talks

- Practice solving problems with your kids every day Talk about feelings with your children
- Catch your child being good

1. Book

)((

YOU

Know?

The Feelings Book by Todd Parr

- Before you start reading, show the book and ask, "What do you think this book is about?" (Demonstrates a key reading strategy to parents). Read the story two times.
- 2. The first time read straight through. Ask questions at the end (i.e., How do you feel today?)
- 3. The second time pause to ask questions. Stop every few pages to ask questions.
- 4. Engage the child in the story. Talk about the pictures in the book, ask questions and let the child tell the story. Pause to let the child talk about their experiences.

2. Discussion

- 1. Engage parents in a conversation about behavior, discipline, and feelings.
- 2. Be sure to review each of the key points and expand where necessary.
- 3. Give parents the opportunity to ask questions about feelings or any other health issue they have a question about.
- 4. Give each parent the Conflict Parent Education Handouts.

3. Activities

- 1. Handout the <u>House Rules Chart</u>, <u>How Are You Feeling Today Chart</u>, and the <u>Ways To Encourage Good Behavior Handout</u>.
- 4. What did youlearn?

Take the survey.







Community **Doc Talks**

Topics:

- Show Your Love
- Gender Expression
- Talk, Read, Sing



Key messages

- Show your children your love and attention every day
- Show your children you love them no matter what gender they express
- 🖊 Talk, read, and sing with your children all day every day

1. Book

You Are My Love, I Love You by Maryann Cusimano and Satomi Ichikawa

- Before you start reading, show the book and ask, "What do you think this book is 1. about?" (Demonstrates a key reading strategy to parents). Read the story two times.
- The first time read straight through. Ask questions at the end. 2.
- The second time pause to ask questions. Stop every few pages to ask questions. 3.
- Engage the child in the story. Talk about the pictures in the book, ask questions 4. and let the child tell the story. Pause to let the child talk about their experiences.

2. Discussion

- 1. Engage parents in a conversation about reading and positive parent-child interactions.
- Be sure to review each of the key points and expand where necessary. 2.
- Give parents the opportunity to ask questions about reading or any other health 3. issue they have a question about.
- Give each parent the Bonding Handouts. 4.

3. Activities

Handout the Talk, Read, and Sing Together Every day Handout.

4. What did you learn?

Take the survey.









Topics:

- Ask for Help
- Take a Break
- Parent's Experiences Affect Their Children



Key messages

- Reach out for help so your child grows to their full potential
- Take a break when you have a lot of emotions to deal with
- Our past experiences and how we cope with them affect how we take care of our children when we become parents

1. Book

Penguin Problems by Jory John

- Before you start reading, show the book and ask, "What do you think this book is about?" (Demonstrates a key reading strategy to parents). Read the story two times.
- 2. The first time read straight through. Ask questions at the end.
- 3. The second time pause to ask questions. Stop every few pages to ask questions.
- 4. Engage the child in the story. Talk about the pictures in the book, ask questions and let the child tell the story. Pause to let the child talk about their experiences.

2. Discussion

- 1. Engage parents in a conversation about asking for help and taking a break.
- 2. Be sure to review each of the key points and expand where necessary.
- 3. Give parents the opportunity to ask questions about the importance of asking for help or any other health issue they have a question about.
- 4 Give each parent the Parental Support Handouts.

3. Activities

- 1. Handout the <u>Helpful Resources Handouts</u>, <u>Fun & Calming Breathing Skills</u> for Children, and <u>Practice Gratitude Handout</u>.
- 4. What did you learn?

Take the survey.





Handouts

Sponsored by:



Promise Health Plan

Blue Shield of California Promise Health Plan is an independent licensee of the Blue Shield Association. Blue Shield Promise and Rady Children's are independent entities.



Rady Childr

Fun Ways to Drink Water

Try these fun ideas to make drinking water fun:

- Get a fun water bottle
- Add frozen fruit
 - Add cucumbers
- Add mint



Color your water





Whendidweeat together this week?

Check a box for each day you ate together as a family.

- □ Monday
- □ Tuesday
- □ Wednesday
- □ Thursday
- □ Friday
- □ Saturday
- □Sunday







What fruits & vegetables did you eat this week?

Write down what fruits & vegetables you ate this week.

Fruits:

Vegetables:





My Bedtime Plan







Brush Teeth

Read a story

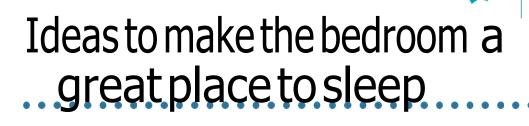
<u>Go to sleep</u>



Sponsored by:



Blue Shield of California Promise Health Plan is an independent licensee of the Blue Shield Association. Blue Shield Promise and Rady Children's are independent entities.



Use a fan or white noise machine

- Use lightweightsheets
 - Keep the room cool by opening A window
 - Turn off flashing lights
 - Wake up at the same time every day















Rady Childr





When you put your baby to sleep, make sure you check all boxes.

Is my baby...
Alone
On her/his back
Inher/hiscrib or bassinet





Breast Feeding Help

Breastfeeding resources:

San Diego County Breastfeeding Coalition 3665 Kearny Villa Rd., San Diego, CA 92123 Phone:

(800) 371-6455

U.S. Department of Health and Human Services

https://www.womenshealth.gov/breastfeeding/breastf eeding- resources

La Leche League International https://www.llli.org/

If I'm having problems with breastfeeding, I will reach out to:





L.

I brushed my teeth

Morning	Night
	Morning





Well-childcheck-ups

Write down the date and time of your child's next well-child check-up here:

	Date:	Time:
2 months		
4 months		
6 months		
9 months		
12 months		
15 months		
18 months		





Community Doc Talks

Let's get moving!

Moving and dancing is a great way to keep our bodies healthy and strong!

Family dance party

Turn on some music and dance together from room-to-room in a conga line. Stop the music every once in a while, to play "Freeze Dance!"

Red light, green light

When you say, "green light," your child has to run fast, then stop when you say "red light." Allow your child to say "red light, green light" for you to stop and move, too!

Animal moves & grooves

Take turns pretending to move like different animals and guess which animals they are!









What did we play together this week?

Monday
Tuesday
Wednesday
Thursday
Friday
Saturday

Sunday_







New things to try:

Let's try new things

Go for a hike Playanewgame **Readanewbook** Meet new friends Play a new sport Play a new game







How to earn screen time

- All chores completed
 - Read 30 minutes
 - 30 minutes outside play



screen time rules

- No fighting/backtalk
- No screens during meals
- nolying/missingtasks
- Obey screen free times











House rules


- 1. Always say, "please and Thank you"
 - 2. No dessert until after dinner
 - 3. Turn off electronics at 7:30 pm
 - 4. Bedtime is at 8:30 pm
 - 5. No hitting others or throwing things when we are mad







Howareyoufeelingtoday?







Ways To Encourage Good Behavior

Create a warm fuzzy jar

Mark a jar with each child's name and buy lots of colorful pom-poms from a craft jar. Every time you catch your child being good, add a "warm fuzzy" to the jar.

Soon they will be competing to be good!









Talk, read, and sing together every day!



TIP: Respond to your baby's first smiles, gurgles, and coos – they're talking to you, and they want you to talk too!



TIP: Hold and talk to your baby; smile and be cheerful while you do.



TIP: Read books to your baby every day. Praise them when they babble and "reads" too



TIP: When you read with your child, have them turn the pages. Take turns labeling pictures with your child.



TIP: Describe what your baby is looking at; for example, "red, round ball."





Helpful Resources

We recommend these resources for getting help:

- 1. Call the **Behavioral Health Services** number on the back of your insurance card or go through your insurance home website.
- 2. Contact SmartCare Behavioral Health Consultation Services at (858) 956-5901. Accepts all ages. No cost to families.
- 3. Search the **"Find a Therapist"** database at: **www. psychologytoday.com**





Fun & calming breathing skills for children (pssst...adults can use them too!)

Whale Breath Take a deep breath in through your nose and hold it while you count to five. Then tilt your head up to exhale strongly through your mouth, just like a whale pushes water out the blowhole. Repeat 5-10 times. This is a good breath to do when you're angry and need to calm down.

Bumble bee breath Close your eyes and plug your ears. Inhale through your nose and quietly hum as you exhale, just like a bumble bee! Notice the vibrations in your head.

Bunny Breath Pretend you're a bunny sniffing a flower. Take three quick inhales through your little bunny nose then one long exhale through your mouth. Repeat at least three times.

Straw Breath Make your tongue into a "straw" shape by curling both sides up. Deeply inhale through your tongue straw and imagine you're slurping up a cool, refreshing glass of water. Exhale through your nose. Use this breath to cool down on hot days.

Snake breath Breathe through your nose, and then slowly and smoothly breathe out with a hissing noise for as long as you can. Try this breath seated or doing cobra pose, arching up when you inhale and then slowly returning to your belly during your hissing exhale.

Dragon fire breath Interlace your fingers underneath your chin. Inhale and lift your elbows up so they frame your face, and your chin is resting on your interlaced fingers. Exhale, lifting your head up while you whisper "ha", like a dragon breathing fire. At the same time, bring your elbows back down so they touch each other. Use this breath when you're tired and need energy or you're feeling scared and need the bravery of a dragon.





Practice Gratitude

For young kids:

Encourage your child to spend five minutes every day listing the things they are grateful for. This could be done together just before bedtime or after dinner.

I am grateful for:

<u>1.</u>			
2.			
3.			

For older kids and adults:

Keep a "Good Things Journal." In this journal you can list 3 good things you see every day and the role that you had in those good things.







Surveys

Sponsored by:



Blue Shield of California Promise Health Plan is an independent licensee of the Blue Shield Association. Blue Shield Promise and Rady Children's are independent entities.



Nutrition

- Was the information clear and easy to understand?
 O Excellent
 O Very good
 O Good
 O Fair
 O Poor
- Where the videos used easy to understand? Drink Water Yes No Eat Together Yes No Eat Fruits And Vegetables Yes No Breast Milk Is Best Yes No
- Was the person presenting friendly and easy to talk to?
 Yes
 No
- 4. What did you learn today? (Select all that apply)
 - O I need to give my child water to drink every day
 - O We need to sit down and eat meals as a family
 - O My child needs to eat a rainbow of fruits and vegetables every day
 - O I need to breastfeed my baby for one year
- 5. What new habits are you going to start based on what you learned

today with tools provided?







- Was the information clear and easy to understand?
 Excellent
 Very good
 Good
 Fair
 Poor
- Where the videos used easy to understand? Bedtime Plan OYes O No Easy Sleep O Yes O No Safe Sleep For Babies OYes O No
- Was the person presenting friendly and easy to talk to?
 Yes
 No
- 4. What did you learn today? (Select all that apply)
- O My child needs a special bedtime plan that we can follow every night
- My child needs a calm room or area for the best sleep
- To minimize SIDS risk my child should sleep alone, on his/her back and in a crib
- 5. What will you do with this information?







- Was the information clear and easy to understand?
 Excellent
 Very good
 Good
 Fair
 Poor
- Where the videos used easy to understand? Healthy Teeth O Yes O No Visit The Doctor O Yes O No
- Was the person presenting friendly and easy to talk to?
 Yes
 No
- 4. What did you learn today? (Select all that apply)
- I need to help brush my child's teeth twice every day with fluoride toothpaste as soon as their first tooth grows
- I need to take my child for his/her well-child check-up on schedule
- 5. What will you do with this information?



Physical activity

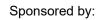






What did you learn?

- 1. Was the information clear and easy to understand?
 - O Excellent O Very good ○ Good ○ Fair O Poor
- 2. Where the videos used easy to understand? Be Active O YesNoO Play Together O Yes O No Take On Challenges O Yes O No Screen Time O Yes O No
- 3. Was the person presenting friendly and easy to talk to? O Yes O No
- 4. What did you learn today? (Select all that apply)
- I need to help my children be active every day
- I need to take a special time to play with my child every day
- O I need to make a plan with my child to take on new challenges and activities
- O I need to make a family media plan for my children
- 5. What will you do with this information?









- 1. Was the information clear and easy to understand?
 - O Excellent O Very good O Good O Fair O Poor
- Where the videos used easy to understand? Manage Conflict O Yes O No Behavior and Discipline O Yes O No Solve Problems O Yes O No Talk About Feelings O Yes O No Catch Them Being Good O Yes O No
- Was the person presenting friendly and easy to talk to?
 Yes
 No
- 4. What did you learn today? (Select all that apply)
- It is important to know how to handle disagreements in a way that is not harmful to me or mychildren
- O I need to make clear rules for my child and stick to them
- O I need to practice solving problems with my kids every day
- O I need to talk about feelings with my children
- I need to catch my child being good
- 5. What will you do with this information?







- 1. Was the information clear and easy to understand?
 - O Excellent O Very good O Good O Fair O Poor
- 2. Where the videos used easy to understand?

Show Your Love	Yes	No
Gender Expression	Yes	No
Talk, Read, Sing	Yes	No

- Was the person presenting friendly and easy to talk to?
 Yes
 No
- 4. What did you learn today? (Select all that apply)
- I need to show your children my love and attention every day
- I need to show my children I love them no matter what gender they express
- O I need to talk, read, and sing with my children all day every day
- 5. What will you do with this information?





parentalsupport





What did you learn?

- 1. Was the information clear and easy to understand?
 - Excellent Very good Good Fair Poor
- 2. Where the videos used easy to understand?

Ask for Help	Yes	No
Parents Experiences affect Their Children	Yes	No
Take a Break	Yes	No

- Was the person presenting friendly and easy to talk to?
 Yes
 No
- 4. What did you learn today? (Select all that apply)
- O I need to reach out for help so my child grows to their full potential
- O I need to take a break when I have a lot of emotions to deal with

• My past experiences and how I cope with them affect how I take care of my children

5. What will you do with this information?

